

NEW ENTRY-LEVEL

ELECTRIC PALLET TRUCK COLD STORAGE USE



LOAD CAPACITY: 2000KG BATTERY: 48V/15AH LITHIUM



ENTERING AND EXITING COLD STORAGE FACILITIES ABOVE -18°C

FULLY ELECTRIC TRAVELING & LIFTING



LOW-TEMPERATURE













IP67 waterproof brakes

Waterproof controller

Powerful With High Gradeability



Unique brushless technology

Brushless motor, powerful and maintenance free. Leading in the industry.







Maintenance free

For brushed motor, carbon brush needs to be replaced every 12 or 18 months. For EPT20H-CF, no need to replace carbon brush. Maintenance-free, saving maintenance time and cost.

Powerful with high gradeability

To easily move 2 ton over the slopes at warehouse entrances.













Non-stop Working

6s to replace battery Lithium-ion



Maintenance-free lithium battery It takes only 6s to replace battery. With a spare battery, the unit can keep working 24 hours.

Ensured battery safety

Safe and reliable, no fire, no explosion. Complying with IEC, UL global standard certification requirements. ensuring the safety of user property.

- Long service life: lithium battery with a long service life.
- High safety performance: it adopts soft package battery technology, built-in protection board and multiple protection to eliminate overcharge and overdischarge.
- Maintenance free: no need to add water.

Short charging time Charge and use freely

Quick charging: 2 hours to fully charge the battery.



Compact and durable

Solid build, no breaking

Chassis made by solid materials, no bending, no deformation. Reinforced rocker arm, push rod, wheel frame and support seat. No plastic part, less damage.

Most compact unit with same lifting capacity

Suitable for small workplaces such as compact workshops, trucks or vans, tail lifts or elevators.

EPT15H has the smallest turning radius among similar products.

Integral forks, no splicing

The forks are uniquely designed, easy to handle European pallets, American pallets and plastic pallets.

Solid fork with no deformation, far more durable than other brands of the same category.

> Fork thickness 4mm



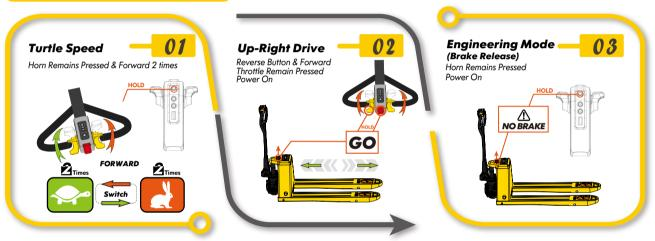
Intelligent Control

When you're moving heavy loads in tight spaces, maneuverability and controllability are critical to ensure safety, productivity and comfort.

The core concept of STAXX products is to make your job easier. With the ergonomically designed handle, EPT20H-CF is easy to operate, reduces fatigue and improves work efficiency. Compared to other brands, users prefer to use STAXX EPT series.



Operator Preferred



- ⚠ In up-right drive mode, vehicle will move when handle is operated at any position. Please avoid misoperation.
- \triangle Brake release mode is only for emergencies, not allowed for vehicle with normal conditions.

Comfortable Operation

Easy to operate Ergonomic handle, comfortable to use.

Leading Technology

CanBus technology is applied on this entry-level electric pallet truck.

Fast And Slow Speed

To match different levels of operator experience, and varied work environments.

Up-right Drive Mode

Convenient to operate in vans, on tail lifts, or inside elevators.

Engineering Mode

When the unit breaks down, it can be moved away manually.



Slope anti-sliding design

Easy parking on slopes, preventing accidental backing of the machine.

For more information about EPT series

Easy Maintenance

EPT series utilizes STAXX's integrated diagnostics, error code display and STAXX's original service mini-program to facilitate quick problem resolution.

Easy parts replacement

The unique design makes disassembly and assembly simple. reducing machine downtime and operating costs.

- 1 minute Replace the drive wheel
- 2 minutes Remove the controller
- 1 minute Replace the handle
- 3 minutes Remove the motor









Specialized service website & mini-program

Users can identify the fault based on the online troubleshooting videos. No limit on time, no limit on location. Easy access to the most professional solution to all possible truck failures.





Professional after-sales support

Specialist guidance is a phone call away.

Ready to Handle Multiple Jobs

With its unique design, EPT series is powerful and maneuverable to meet the application in a wide range of working conditions.





Warehouses/Logistics center

Truck tail lift

Supermarket

Pallet trucks are a necessary investment. Choosing the wrong machine could cause loss in productivity, high cost of machine downtime, unhappy workers, and overall, increased running costs. Choosing EPT series will reward you with long-term value.

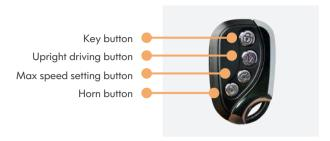
STAXX EPT Series

- Powerful
 Durable
 Easy maintenance
 Low use cost
 High return on investment

Basic Configuration



Optional Configuration



Intelligent Control Key



5A fast charger Shorter charging hour



Fork length 800/900/1150/1220/1500mm fork length options



Load backrestWhen goods are stacked high, the load backrest can prevent it from falling, ensuring user safety.



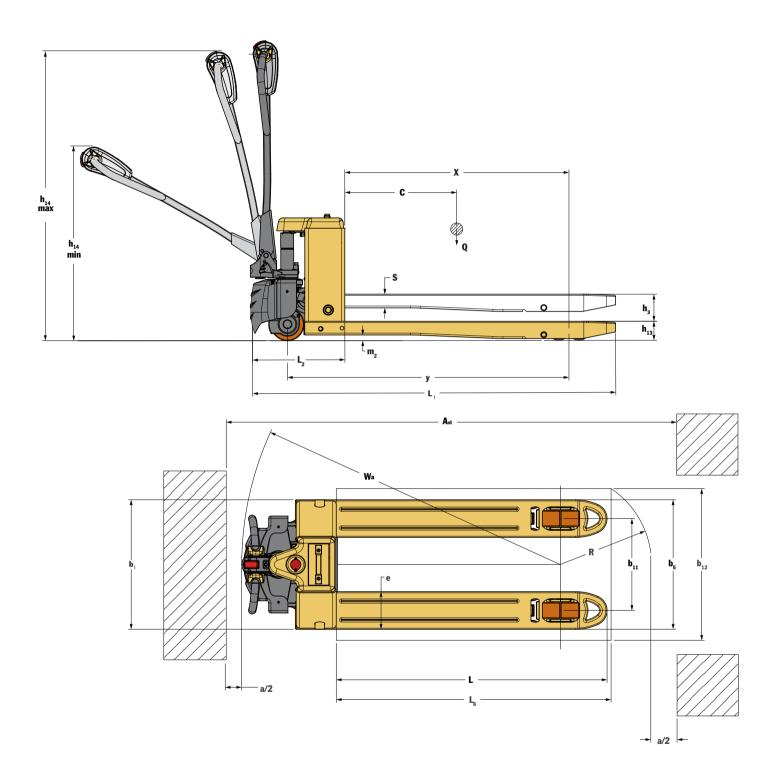
Balance wheelMore stable



Wrapping film holder



Dimensions



Specifications

| | MODEL | | | EPT20H-CF |
|-----------------|---|-----------------|------|----------------------|
| CHARACTERISTICS | | | | |
| 1.1 | Drive | | | Electric |
| 1.2 | Operator type | | | Pedestrian |
| 1.3 | Load capacity/rated load | Q | kg | 2000 |
| 1.4 | Load centre | С | mm | 600 |
| 1.5 | Height, fork lowered | h 13 | mm | 82 ± 2 |
| 1.6 | Wheelbase | у | mm | 1197/1267 |
| 1.7 | Wheel | | | PU |
| 1.8 | Wheel size, front | | mm | 140*55 |
| 1.9 | Wheel size, rear | | mm | 80*93 (Single Wheel) |
| | | | mm | 80*70 (Tandem) |
| 1.10 | Wheels, number front/rear (x = drive wheels) | | | 1x+2/4 |
| 1.11 | Lift | hз | mm | 115 |
| 1.12 | Height of tiller in drive position, min./max. | h ₁₄ | mm | 735/1170 |
| 1.13 | Overall length | L ₁ | mm | 1552/1622 |
| 1.14 | Fork Length | L | mm | 1150/1220 |
| 1.15 | Overall width | b ₁ | mm | 550/685 |
| 1.16 | Fork dimensions | | mm | 58/160/1150(1220) |
| 1.17 | Distance between fork-arms | b 5 | mm | 550/685 |
| 1.18 | Ground clearance, centre of wheelbase | m ₂ | mm | 22/137(24/139) |
| 1.19 | Aisle width for pallets 1000x1200 crossways | Ast | mm | 2155/2226 |
| 1.20 | Aisle width for pallets 800x1200 lengthways | Ast | mm | 2024/2064 |
| 1.21 | Turning radius | Wa | mm | 1353/1426 |
| | PERFORMANCE | | | |
| 2.1 | Travel speed, laden/unladen | | km/h | 4.0/4.5 |
| 2.2 | Lifting speed, laden/unladen | mm/s | | 18/23 |
| 2.3 | Lowering speed, laden/unladen | mm/s | | 56/46 |
| 2.4 | Max. gradeability, laden/unladen | % | | 6%/20% |
| 2.5 | Drive motor | kW | | DC 1.0 Brushless |
| 2.6 | Lift motor | | kW | DC 0.8 |
| | BATTERY | | | |
| 3.1 | Battery voltage/nominal capacity | | V/Ah | 48V/15Ah |
| 3.2 | Traveling brake | | | Regenerate |
| 3.3 | Brake | | | Electromagnetic |
| 3.4 | Sound level at the driver's ear according to EN 12053 | | Α | <70dB |
| 3.5 | Service weight including battery | | kg | 119/125.5 |





NINGBO STAXX MATERIAL HANDLING EQUIPMENT CO., LTD

 Email:
 info@cnmhe.com
 Tel:
 +86-574-8921-7230

 Web:
 www.staxxmhe.com
 Fax:
 +86-574-8921-7240

 Add:
 FIRST FLOOR, NO.10 BUILDING, NO.688 JINDA ROAD,

YINZHOU DISTRICT, NINGBO